LEA Account Lookup and Password Reset for LIT.

Lamar university provides certain services to LIT students, fændtystaff. To access these services, you will need a Lamar Electronic Account (LEA). Follow the instructions below to look up your LEA username, obtain a temporary password and set up your LEA account password.

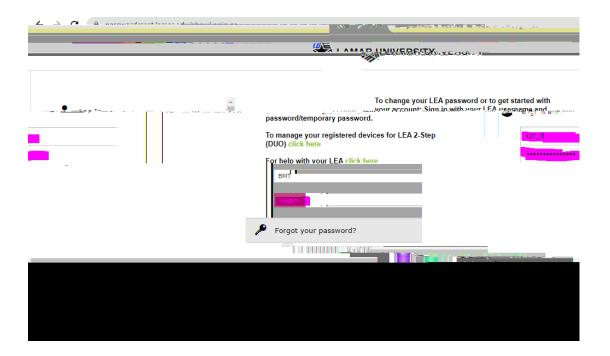
NOTE: You will need to know your accounts and password. So, if you do not know yo LIT account, please contact LIT technology support first before you follow the instructions here.

doesn't work: https://lipwdrst01.lamar.edu/

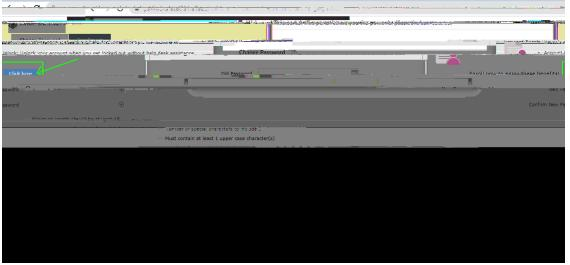
2. You will be promoted to login with your LIT account.

3. After youSign inwith your LIT account, you will be automatically redirected **ta**anar page for LEA usernamand temporary password reset

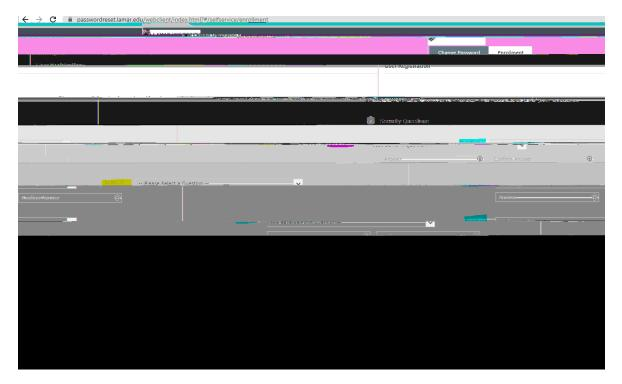
4	YourLEA usernamewill begin with LIT_, and your one time usenporary password in the
т.	second box. You can copy the password by selecting the password or you may also click the copy icon [NOTEBe sure to write the temporary password down]
5.	Then click next to proceed to the password reset page. In the password wilbe able to change your password using the temporary password.
6.	Now, enter the



7. If you get a welcome popp, click on click here



8. Now in the Enrollment tab, select answer, and confirms curity questions from the drodown boxes. The security questions and answers can be used if you need to unlock your account. Then click Next



9. On your mobile phone download the woo Mobile appfrom the App store or Play store to get started with LEA-Step.



- 10. ClickNext to begin the LEA-Step (DUO) enrollment.
- 11. ClickStart Setup
- 12. Follow the onscreen instructions.
- 13. Then click on Continue to Login. Select Send Me a Puzzhd approve on our phone. This step confirms operation of LEAStep, and you will see an enrollment successful message. Note: To learn more about LEAStep visit: https://www.lamar.edu/iservicesand-support/lea2-step/index.html
- 14. ClickChange Passworat the top ofpage, the OLD password is the Temporary password.
- 15. Type your temporary password, new password, and confirm the new password and click OK

[NOTE:Your new password must be at least 15 characters using uppercase, lowercase, a special character, and a numberAlso, do not use any ptaof your name or username in the new password.